

World leaders in SF6 Analysis and Handling Products

www.emt.uk.com











Contents

Introduction	3
SF6 Testing & Maintenance	4
Zerowaste® Analyser	6
Asserolyz-IR SF6 Analyser1	0
Smartfill SF6 Filling & Topping Up System	4
Smartfill Continuous SF6 Top-Up Manager	7
SF6 Accessories	0
Service & Support	2
Consulting, Seminars and Training2	3











Introduction

Welcome to Energy Maintenance Technologies Limited, Asset Protection Specialists to the Electricity Supply Industry (ESI).

Asset Protection: People + Plant = Protect, Preserve + Enhance

EMT supply a range of SF6 and oil testing instrumentation, consumables and related services for Condition Monitoring in T&D. These instruments maintain and support personnel, whose role is to protect, preserve and enhance the life of people, plant and equipment assets within their responsibility.

Scientific Approach = World Leading Technology for SF6

Present and future plant - SF6 filled switchgear and circuit breakers require high quality purity insulating oils and Sulphur Hexafluoride (SF6) gas at the point of use. With the increasing voltage and temperature stresses of modern plant, mounting pressure from Environmental & Political forces and the Economic & Financial constraints influencing Asset Management Strategies, it is imperative that insulating medium within plants is properly maintained and serviced at regular intervals. Testing & Maintenance of existing SF6 filled equipment is often chosen over replacement making SF6 Testing, Recycling & Leak Detection more critical than ever. The EMT range of Oil & SF6 testing products deliver world leading technologies developed and manufactured in collaboration with industry professionals from around the world, specifically to meet the needs of predictive maintenance personnel.

Experience + Consultative Approach = Peace of Mind

With over 40 years experience delivering high voltage technology products to the electric utility market, no one is more qualified than EMT to meet the needs of the industry. We understand the practical issues and concerns of end users, with products developed specifically to meet the needs of utility managers. EMT can help you get the most from your valuable assets by discussing and understanding your challenges and providing appropriate cost-effective solutions. Our team of experienced professionals have spent many years developing solutions to meet





utilities challenges, and are unrivalled in their knowledge of the industry and legislative compliance. We are driven to develop the very best technologies which will significantly improve handling practices adopted by maintenance personnel.

Global Reach = Local Sales + Support

SF6 analysers are the essence of our business. Our focus allows us to be flexible and responsive to our clients' needs, and as specialists in this field, our consultative approach backed by training and education means that challenges are resolved with real solutions that not only meet the end goal but also deliver a host of additional benefits on every level. This is why EMT products are available in over 50 countries, and many of the world's largest utilities, SF6 asset suppliers, and gas suppliers have chosen EMT for their asset protection needs.

peil Kane

Neil Kane Managing Director





Pioneers in SF6 Analysis ...

SF6 Testing & Maintenance

EMT delivers the most advanced and complete range of SF6 analysis and handling products, aligned to global trends in the electricity generation, transmission and distribution sectors. These products monitor the health and longevity of critical assets in high voltage systems and facilitate the effective management of maintenance, operation and planning.


EMT SF6 Analysers give you ...

- effective controls on SF6 inventory and usage
- accurate monitoring and transparency of information
- improved handling practices and standards
- compliance with regulation
- enhanced safety
- maximum asset utilisation
- minimum environmental impact
- reduced maintenance costs
- highest performance measurement technologies.

SF6 is a major greenhouse gas. Measuring, monitoring and capturing SF6 is an important step in ongoing substation maintenance programmes.









Why measure SF6?

Plant availability and reliability amounts to efficiency and profitability. Therefore insulating gas analysis can be most effective when applied to a number of routine testing and maintenance programmes.

- identify the location of internal flashover faults
- identify the appropriate method for disposal of contaminated gas
- avoid the unnecessary internal inspection of equipment
- profile the long term behaviour of switchgear and instrument transformers
- determine contact and Teflon cone wear
- identify the presence of PD, hot spots, extreme loadings, insufficient contact between parts at the same potential
- verify gas quality/condition after filling (including moisture, air and SF6 content)
- determine the condition of individual items of equipment following abnormal system events
- determine the condition of the gas prior to opening a compartment or applying other test devices to ensure that appropriate gas handling measures/protective measures for staff are applied and instruments are not destroyed by contaminated gas.

The world's most advanced SF6 Analyser ... bringing the laboratory to the field

Zerowaste®

The Zerowaste[®] is the world's first SF6 impurity gas analyser to combine the following features:

Simultaneous SF6 measurement of up to 11 parameters

- uses advanced infrared absorption technology to measure SF6, H2O, HF, R12 and CF4 in addition to SO2, CO and H2S with electrochemical cell, bringing laboratory-standard measurement to the field
- fully battery operated (minimum 8 hours) even during gas pump back
- automatic sampling of up to 5 sequential measurements
- automatic pump back for sampled gas (userselectable)
- automatic start of measurement upon detection of gas connection (user-selectable)
- minimum amount of gas drawn of typically 250cc per measurement cycle
- time programmable moisture purge for highest quality H2O measurement

- fully upgradeable easy addition of more sensors
- innovative and patented modular design that allows the measurement of the largest number of gases offered in the market

SF6 analyse

- optional SF6 leak detection probe
- full colour touchscreen display with user friendly interface
- data logging
- user-selectable methods to display compliance with different industry standards including IEC/ CIGRE.

This has been made possible by utilising some of the best experience and knowledge in gas sensing, spectroscopy and product design and an extensive knowledge of the SF6 impurity market.





Zerowaste® Results Screen





Features of the EMT Zerowaste® IR SF6 Analyser

Auto Operation: Connect and Walk Away!

connect to the circuit breaker and the Zerowaste[®] automatically samples the SF6 gas, detects when gas is connected (by sensing the inlet gas pressure) and starts the preselected number of cycles automatically, it then pumps the gas back after the analysis

Safe Distance Working

the Zerowaste[®] allows a safe working distance for the user. Once started, the unit will wait for 2 minutes before automatically commencing the analysis

Multi Analysis Operation

the user can select up to 5 cycles to run on the same sample. In fully automatic mode, the instrument will run the selected number of cycles then pump the gas back at the end. The user will then be able to view and save the results for the number of measurements taken, including:

- the most accurate laboratory quality analysis in a portable analyser
- works at very low pressures 0.5 bar (7 to 145 PSI)
- built in pressure regulation and measurement

Fully Portable

AC or 8 hours battery operated, even during gas recycling

The Lightest 'Pump Back' SF6 Analyser

only 15Kg / 33lbs and housed in a robust IP67 case with wheels, retractable handle and pockets for hoses and spare parts

The Fastest

just 5 minutes per cycle

The Most Accurate

laboratory performance results

Smallest Amount of SF6 Gas Sample Used

just 250cc's of SF6, making the Zerowaste[®] ideal for low voltage breakers. With enough gas storage for up to 5 normal sampling cycles, the unit enables checks on repeatability and performance

Up to 11 Gases - User-Selectable

multi sensor Hi / Lo ppm technology. SF6 Purity, Dew Point, S02 (low/high range), HF, CF4 (low/high range), Air, C0, H2S, R12 (push gas)

Pre Set IEC and CIGRE Methods - Red/Green = Fail/Pass

methods fully compliant with all current IEC & CIGRE methods, plus 3 custom methods available

Leak Detection Probe Option


ppm/gms per year.

Leak Detection Option

The main Leak Detection screen shows the SF6 level (ppm) as well as a sensitivity adjustment bar.

The SF6 units can be selected as either ppm and gm/year.

LEAK DETECTION







Technical Specification

	Gas	Range	Repeatability
	SF6 Purity	0-100%	+/-0.5% FS1
	Dewpoint	-60 - 20°C	+/-0.5°C at -30°C
	HF	0-200ppm	+/-5% FS1
	S02 Lo	0-150ppm	+/-2% FS1
Gases Measured and Options	S02 Hi	0-500ppm	+/-2% FS1
	CF4 Lo	0-4000ppm	+/-2% FS1
	CF4 Hi	0-65%	+/-1% FS1
	CO	0-1000ppm	+/-5% FS1
	HS2	0-100ppm	+/-5% FS1
	R12	0-250ppm	3% of FS^1
	AIR	0-50%	1% of FS1

FS¹: Full Scale (of Measuring Range)

SF6 Leak	Detection Limit	3 gm/year
Detection	Technology	NDIR
	Туре	TFT
	Size	4.3" 16:9 (wide aspect ratio)
	Resolution	480 x 272 dots
	Transmission Mode	TN/Transmissive/Normally White
Screen	Dot Pitch	0.198 x 0.198
	Colours	24 bit
	Touchscreen	Integrated resistive touch panel
	Backlight	White LED PWM
	Luminance	350Cd/m2 (Typ.)

Magazzi	Туре	Flash EEPROM	
Memory	Capacity	1000 results	
Battery	Operating Time	>8 hours	
-	Charger Input	100-240V - 50/60Hz	
	Туре	USB	
РС	Class		
Communications		HID	
	Connector	Mini AB	
Gas Pressure	Gas Pressure 0.5 to 10 bar (7 to 145 PSI)		
High Pressure	Bar = 0.5 to 12 Bar		
Option	PSI = 7 to 174 PSI		
Operating	Temperature Range	-20 to 40°C	
Environmental Conditions	Humidity	0-95%RH non-condensing	
	Weight	15kg (33lbs)	
Physical Specifications	Maximum Dimensions	L500 x W300 x D470 mm (19.11" x 12" x 18.5")	



The lightest and ultimate in portability ...

Asserolyz-IR SF6 Analyser

The Asserolyz-IR[™] is the world's first SF6 impurity gas analyser to combine the following:

Introduction

- up to 11 parameters measured simultaneously within 5 minutes!
- uses advanced infrared absorption technology to measure SF6, H20, HF, R12 and CF4 in addition to S02, C0 and H2S with electrochemical cell bringing laboratorystandard measurement to the field
- lightest instrument on the market weighing only 1.8kg with optional shoulder harness to allow for hands-free operation
- minimum amount of gas used (250cc)
- fastest measurement cycle of less than 5 minutes with only 90 seconds of gas sample
- innovative modular design that allows the measurement of the largest number of gases offered in the market
- optional SF6 leak detection module/probe
- full colour touchscreen display with user friendly interface
- data logging up to 1000 results
- user-selectable methods to display compliance with different standard (IEC/CIGRE etc)
- fully upgradeable to Zerowaste[®] plus additional sensors.

The most advanced multi-parameter, infra red SF6 gas analyser delivering high performance SF6 measurements remotely, bringing interference-free laboratory performance to the field.

Features

The Lightest

at just 1.8kg (<4lbs) there is no lighter instrument on the market, and with an optional shoulder harness and rechargeable battery providing up to 8 hours operating time, portability has never been easier

The Fastest

readings are obtained at just 5 minutes per test

The Simplest to Use

1 button operation, colour touchscreen LCD, with 5 user-selectable methods (CIGRE/IEC/ ASTM) and 3 custom methods - all via USB communication

The Most Accurate

accurate IR is specific with no cross interference, no contamination and no drift. Delivering stable, repeatable readings the Asserolyz-IR outperforms any SF6 gas analyser

With Less SF6 Waste

minimal gas usage during operation - less than 1 litre

Leak Seeker Option

offering a 'leak seeker' mode (audible) probe type, with an operating temperature range of -20 to +40° C, gas flow of 300ml/min, and input gas pressure of up to 10 Bar, this analyser is unrivalled in every way

Giving the Best Overall Performance

measuring up to 11 parameters at the same time (SO2, HF, CF4, CO, H2S, Dewpoint and SF6 Purity) and data logging more than 1000 sample results, the Asserolyz-IR provides the most comprehensive analysis of any analyser available in the industry.

asserolyz

Benefits

effective controls on SF6 inventory and usage
accurate monitoring and transparency of information
improved handling practices and standards
compliance with regulation
enhanced safety
maximum asset utilisation
minimum environmental impact
reduced maintenance costs





Asserolyz-IR Accessories and Options

Basic Components

Main Unit

the unit comes in several models, IR1 up to IR10 depending on the selection of gases that you have ordered. Additional and/or special gases can also be ordered - please check with EMT

Pressure Regulator

the pressure regulator piece is essential when connecting the instrument to any gas sampling point with pressure above 5 PSI. For low pressure systems with less than 5 PSI, a direct coupling adapter can be supplied - please check with EMT

Purge Filter Tube

contains filter material to provide a clean, dry gas during the purge phase of the measurement cycle

Purge Filter Refill Sachets and Filling Funnel

the sealed sachets contain fresh purge filter material. These sachets are to be used to refill the purge filter tube

Battery Charger

a universal battery charger is provided with UK, US and European interchangeable main plugs.











Optional Accessories

Leak Detection Probe

the flexible probe is provided with all units ordered with leak detection option. It plugs into the Purge Filter Port of the instrument through a coiled tube that is extendable to 1 metre

Shoulder Harness

the shoulder harness allows you to carry the analyser around with maximum comfort leaving your hands free to do other tasks

Carry Case

the carry case protects your instrument during transportation and travel and has moulded sections to accommodate your instrument and all accessories. A large pocket, fitted to the lid, is also provided to accommodate tubing and other parts that you might want to carry with the instrument.













Technical Specification

	Gas	Range	Repeatability
	SF6 Purity	0-100%	+/-0.5% FS1
	Dewpoint	-60 - 20°C	+/-0.5°C at -30°C
	HF	0-200ppm	+/-5% FS1
	502 Lo	0-150ppm	+/-2% FS1
Gases Measured	S02 Hi	0-500ppm	+/-2% FS1
and Options	CF4 Lo	0-4000ppm	+/-2% FS1
	CF4 Hi	0-65%	+/-1% FS1
	C0	0-1000ppm	+/-5% FS1
	HS2	0-100ppm	+/-5% FS1
	R12	0-250ppm	3% of FS1
	AIR	0-50%	1% of FS ¹

FS¹: Full Scale (of Measuring Range)

SF6 Leak	Detection Limit	3 gm/year/PPM
Detection	Technology	NDIR
	Туре	TFT
	Size	4.3" 16:9 (wide aspect ratio)
	Resolution	480 x 272 dots
	Transmission Mode	TN/Transmissive/Normally White
Screen	Dot Pitch	0.198 x 0.198
	Colours	24 bit
	Touchscreen	Integrated resistive touch panel
	Backlight	White LED PWM
	Luminance	350Cd/m2 (Typ.)

Manager	Туре	Flash EEPROM
Memory	Capacity	1000 results
	Operating Time	>6 hours
Battery	Charger Voltage	12V
battery	Charger Connector	2.5mm jack plug
	Charger Input	100-240V - 50/60Hz
PC	Туре	USB
Communications	Connector	Mini AB
Gas Pressure	0.5 to 10 Bar (7 to 145 PSI)	
Operating	Temperature Range	-20 to 40°C
Environmental Conditions	Humidity	0-95% RH non-condensing
	Weight	1.8kg (4lbs)
Physical Specifications	Maximum Dimensions	565 x 205 x 86 mm (22.25" x 8.0" x 3.25") (instrument only)
	Maximum Case Dimensions	L645 x D450 x W195 mm (25.0" x 17.0" x 7.0")

The smartest ...

Smartfill SF6 Filling & Topping Up System

With constantly changing regulations governing SF6 inventory and usage, measurement and control is essential. This smart solution significantly improves upon SF6 gas handling practices used throughout the industry worldwide.

Features

Accurate Measurement

precise measurement and control of SF6 gas used in the filling and topping up operations of electricity substation maintenance operations

Complete Traceability

automatic data logging records show exactly how much SF6 gas has been used during these procedures

Portable and Fully Automated

with set parameters and simple operation press "Go" and Smartfill carries out its filling and topping up protocols with complete automation and precision

No Waste - No Leakage

fills and tops up equipment with the exact amount of SF6 gas required.



Benefits

Denents
effective controls on SF6 inventory and usage
accurate monitoring and transparency of information
improved handling practices and standards
compliance with regulation
enhanced safety
maximum asset utilisation
minimum environmental impact
reduced maintenance costs
 once setup, fully automated (unattended) operation
portable
battery operated at least 5 hours
when finished it shows the end pressure and total SF6 gas utilised
 datalog, different parameters are stored after finished filling
USB connectivity
WiFi connectivity for remote operation
traffic light, for indication during fill/top-up
■ GPRS/Mifi (Mifi = Mobile WiFi)
easy to use.









Smartfill Layout and Connections



Layout and Connections

1	inlet SF6 gas, Swagelok $\frac{1}{2}$ " female quick coupling, max pressure 12 Barg
2	battery / VDC power adaptor
3	fuse, max T6.3A
4	emergency button, will disconnect the power to the positive shut-off valve, no SF6 gas flo possible. An alarm in the software will occur
5	2 tone buzzer, for top-up finished and alarm. Sound level SPL: 92dB
6	HMI, touchscreen - highly visible, even in direct sunlight
7	on-off switch
8	port A, 6 pins connector for Traffic Light or other auxillary option
9	USB connector, for saving report files
10	outlet SF6 gas, Swagelok ½" female quick coupling, max pressure 12 Barg.





Technical Specification - MFU

	Max flow rate 18 Kg/h-70 Kg/h 39.6 lbs/hr - 154.3lbs/hr		Remote Control	VCN viewer available for: iOS, Android, WP8 Blackberry, PC and Mac
Operation	Smallest deviation 0.5 Barg (7 PSI) Fill Pmin 3.0 Barg (43.5 PSI) Top-up to Pmax 3.5 Barg		Hoses	Braided hoses – Swagelok/PTFE - Pressure tested to 100 Barg (1,450 PSI)
	Maximum pressure 10 Barg (145 PSI)			
	Flow 1% of FS			Pressure sensors are calibrated and synchronised using an NMI traceable pressure meter
A	Pressure sensors 0.5% FS		Certification Pre	Pressure test certificate (10 Barg or 145 PSI)
Accuracy	Max inlet pressure 10 Barg (145 PSI)			
	Min inlet pressure 2 Barg (29 PSI)		Weight	20kg (44lbs)
	Emergency button will close inlet valve and trigger HMI, an alarm email is sent (only in case internet connection is unavailable)	Power Supply		AC power 110/230VAC – 50/60Hz Enclosure IP rating – 68
	Relief valve, opens at 11 Barg (159.5 PSI)			Portable – 2 hours
Safety	Positive shutoff closes when communication fails for 60 seconds		USB Drive	8 GB maximum, USB 2.0 compliant, 2 GB recommended
	Indication when filling, traffic light flashes orange			
	Sends email or text/SMS when AC power fails (option)			

The 24/7 leak manager ...

Smartfill - Continuous SF6 Top-Up Manager

A unique SF6 "live topping up" device, designed for managing leakage of SF6 from circuit breakers and other plant, minimises SF6 released in exceptional circumstances, where the asset has to remain in service and operational.

Features

Auto Top-Up

to achieve "live topping up" the unit is continually attached to the gas zone in order to manage the gas pressure within a small pressure range i.e. 3.3 - 3.4 Bar. "Auto top-up" will occur when pre set alarm pressure levels drop below the lower limit

Automated Pressure

maintained between defined upper and lower limits preferably just above alarm level

Remote Start Up

operator able to start the top-up remotely via WiFi (option)



Data Logging

text message sent to operator upon completion. Data including operator, site, equipment, mass and time is sent to ftp web server automatically (option)

- Alarm Activated operator able to start the top-up remotely
- Automated Shut Down unit shuts off when target pressure is reached
- Fail Safe

pipe work has a check valve at the zone end, pressure comparison either side and shut down. There is also a safety relief valve within the unit

Portable

easily transported, weighing 20kg (44lbs).







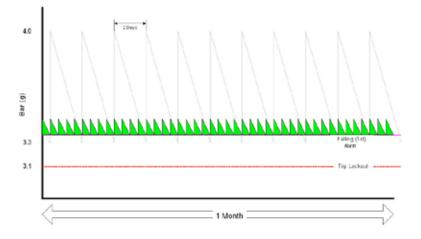
Benefits

effective controls on SF6 inventory and usage
accurate monitoring and transparency of information
improved handling practices and standards
compliance with regulation
enhanced safety
maximum asset utilisation
minimum environmental impact
reduced maintenance costs
■ 24/7 topping up.

Concept

The Smartfill Continuous Top-Up Manager is designed for minimising unwanted release of SF6 into the environment.

In the event of **exceptional** circumstances where the asset, i.e. switchgear, has to remain in service without repair, the unit can be continually attached to a gas zone and maintain the pressure between a comparatively small range, e.g. 3.2-3.3 Bar. This gives a reduction in the SF6 uses hence saving costs. See below for details.



Principle of saving SF6 gas using the Smartfill

The top-up operation will be similar to the Smartfill Massflow unit, except there is a smaller pressure deviation and continuous capability i.e. the Smartfill will automatically start each time pressure runs under lower limit.

Traffic Light

The Smartfill is supplied with a traffic light system. Using this traffic light gives information on the Smartfill's status without the need of opening the lid or using remote control.


	Signal	Situation
	Green	Fill process standby; or no fill process started
	Orange	The fill process is in startup phase or the CTU is filling
	Red	Alarm, the system needs attention. All processes stopped
	Flashing red light	The system is down, this can be caused by pushing the Emergency Button.

Hose Connections CTU

Only hoses supplied with the CTU should be used with the unit. These are unique with sensors installed which are calibrated in combination with that specific Smartfill CTU, and are therefore not interchangeable!

The supplied pair of hoses consists of two types, one for the inlet and one for the outlet. The outlet hose is fitted with a non-return valve and a pressure sensor.

Modifying the hoses, or extending them, could result in malfunctioning. In case other hoses are needed, contact EMT.



Outlet hose with sensor and non-return valve

Description

- Swagelok self-sealing ½" coupling
 Non-return valve
- 3 Pressure transducer

Technical Specification - CTU

Range WiFi: Max 50 Metres



Max flow rate 18 Kg/h-70 Kg/h 39.6 lbs/hr - 154.3lbs/hr		WiFi	Built in WiFi. This is used for remote control
Operation Smallest deviation 0.5 Barg (7 PSI) Fill Pmin 3.0 Barg (43.5 PSI)		The built in WiFi supports IEEE 802.11n, IEEE 802.11g and IEEE 80-2.11b	
	Top-up to Pmax 3.5 Barg	Hoses	Braided ½" hoses from Swagelok
	Maximum pressure 10 Barg (145 PSI)	110505	bladed /2 hoses horr swagelok
			NMI Traceable Digital Massflow Controller
	MFC 1% of FS		Pressure sensors are calibrated and synchronised using an NMI traceable
	Pressure sensors 0.5% FS	Certification	Pressure sensors are calibrated and synchronised using an NML traceable
Accuracy	Max inlet pressure 10 Barg (145 PSI)		Pressure test certificate (10 Barg or 145 PSI)
	Min inlet pressure 2 Barg (29 PSI)		No Ex required
Emergency button will close inlet valve and trigger HMI, an alarm emain is sent	Weight	35kg (77lbs)	
	Relief valve, opens at 11 Barg (159.5 PSI)		
Safety	Safety Positive shutoff closes when communication fails for 60 seconds Indication when filling, traffic light flashes orange	Power Supply	AC power 110/230VAC - 50/60Hz Enclosure IP rating – 68 Portable – 2 hours
Sends email when AC power fails (option) Outlet hose pressure is monitored at beginning and end		USB Drive	8 GB maximum, USB 2.0 compliant, 2 GB recommended
	Sends email when AC power fails (option)		
	Outlet hose pressure is monitored at beginning and end	Log File Size	The maximum size per log file is +/- 100kb
Remote Control	VCN viewer available for: iOS, Android, WP8 Blackberry, PC and Mac Range WiFi: Max 50 Metres		

Accessories

EMT can provide connection to any SF6 compartment

EMT Universal Fittings Kit

Complete kit containing fittings required for the connection of SF6 gas analysers to most commercially available SF6 switchgear and circuit breakers, housed in a robust portable case.





- Swagelok Female Hanson Female
- Swagelok Male DN6
- Swagelok Male Hanson Female
- Swagelok Male DN8
- Swagelok Male DN20
- DN7 Female
- Swagelok Male 3/8 BSP Female
- Swagelok Male ¾ BSP Male
- Swagelok Male Hanson Male
- Swagelok Male ¼ NPT Male.

We can supply fittings for the following manufacturers:

- ABB
- Siemens
- Alstom Schneider
- 🗖 Hyundai

- Hyosung including all DN range
- Hanson
- Staubli
- Malmqvist.





Quality control to ISO9001







EMT's SF6 Testing & Maintenance Products are widely regarded as the number one choice throughout the Electricity Supply Industry and are fast becoming standard issue for maintenance personnel around the world. But don't just take our word for it...

"EMT came highly recommended by one of our business partners also in ESI. Their people were both professional and knowledgeable. They quickly understood the issues we were facing and their answer came in the form of a very impressive and comprehensive proposal delivering a number of solutions which satisfied our asset management objectives on a number of levels. EMT helped us to get the most out of our assets by working in partnership with us throughout and delivering appropriate cost effective solutions which met our needs. The on-going service & support that we've received from EMT's Customer Support Team has been second to none."

A World leading Transmission and Distribution Company

"It's like we've been driving a car with square wheels and suddenly these guys have come along and put round wheels on!"

ESI end user on the issues and challenges resolved with SF6 Testing & Maintenance Products from EMT

Your Complete Products & Services Portfolio for SF6 & Oil Testing and Maintenance

Collaboration with select Business Partners complement EMT's portfolio of world leading technologies. We are the only provider of instrumentation, consumables and related services able to offer a complete range of Oil and SF6 testing products and services, to ensure you find the right product for your application.

SF6 and Oil Recovery, Reprocessing & Regeneration



■ Enervac Corporation of Canada is a world leader in the manufacture and development of processing and recovery systems for Insulating Oils and SF6 Gas. Enervac's range of high performance filtration and reprocessing equipment extends the life of the insulating liquid or SF6 with transformers, circuit breakers, or switchgear, removing contamination including Carbon Moisture, Sludge, Particulates and Breakdown products which enable the user to re-use the insulating medium rather than replenishing in new Oil or SF6, PLUS the environmental challenge of dealing with the associated waste management costs. Enervac's unique "corrosive sulphur" removal system for Transformer Oil regeneration is widely regarded as the reprocessing technology of choice for maintenance engineers throughout the globe.

Oil Analysis & Handling

Analysis plays a vital role in determining the condition of transformers and other assets. Monitoring the condition of the oil can help prevent sudden faults whilst protecting and preserving the general condition of the plant, and should therefore be part of any predictive maintenance programme. EMT's portfolio for oil analysis and handling ensures the best possible conditions for the avoidance of transformer deterioration. Products included in this range are the H2OP Portable Moisture in Oil Meter and TAN (Total Acid Number) Titrator.

Service, Support, Repair and Recalibration

EMT deliver the very best instruments available on the market backed by the strongest support team in the industry. While downtime and instrument availability remain at the forefront of many asset management strategies and objectives, the expanse of our service & support team means we are able to provide maintenance personnel with the highest level of technical-added-value to help them protect, preserve and enhance the life of the people, plant and equipment assets within their responsibility. Our factory trained personnel have over 45 years experience in the field of SF6 and Transformer Oil Monitoring & Analysis. The team provide comprehensive service and support to clients including regular routine maintenance, fast-response breakdown cover, product training, calibration and validation qualification, and third party servicing.







Thermal Imaging Systems

S1TIR

Ravtech

Guangzhou SAT Infrared Technology Co. LTD (SATIR)

is one of the world's leading civilian thermal imaging system manufacturers for a wide range of industrial, commercial and governmental applications including predictive and preventive maintenance, condition monitoring, non-destructive testing, research and development, temperature measurement and thermal testing.

HV Testing Equipment

Raytech GmbH has developed and produced portable measuring instruments with laboratory precision for the electrical testing industry, used for maintenance and acceptance testing of electrical high voltage apparatus. Their unique design approach has resulted in the development of highly regarded measuring instruments which have set new standards in the electrical testing industry.



Ultrasonic Leak Detection

CTRL Systems, Inc. designs and manufactures Ultrasonic Technology and Predictive Maintenance Solutions for Non Destructive Testing (NDT), Condition Based Monitoring (CBM), Quality Control and Leak Detection, in critical mechanical and electrical equipment. Turn-key implementation includes training, analysis software, data capture, and the UL101.

Consulting, Seminars & Training

Having a high profile within the power delivery community has been instrumental to our positioning as a global market leader.

Consulting

Our worldwide involvement with SF6 protocols and legislative guidelines, including participation in SF6 task forces with IEC, CIGRE, NEMA, ASTM and the EPA, have enabled us to impart our knowledge and expertise in this field. Our contribution to several working groups and forums have given us the opportunity to consult on challenges facing the industry, with technical papers presented at a number of meetings including the EPA SF6 Emission Reduction Partnership.

Seminars & Training

Significant resource is invested in our own series of seminars and workshops, which have brought us together with organisations within the electric utility industry from all corners of the world. Our training program is designed to improve knowledge on the most up-to-date technologies for ESI Asset Protection and delivers competency assessments, training and certification. Our staff are certified in accordance with EC 305/2008 'Minimum Requirements for Personal Handling and Recovering SF6 from High Voltage Switchgear.'



Seminar in UAE



Seminar in UAE



Seminar in USA

Training and Demonstrations

1 Day Oil and SF6 Seminars for Electricity Maintenance Personnel

EMI invite all Utilities Maintenance Personnel to attend a 1 day programme presenting the most up to date methods and technologies for transformer Oil 6 546 Analysia and Handling, With over 40 years experience delivering high voltage technology to the electric utility market, no-one is more qualified than EMI when it comes to understanding the practical issues and challenges of end users.

AGENDA: (Please tick your preferences)

Moisture & Acidity Measurement Technologies
Advances in Transformer Oil Regeneration
New Expertise in Cable Oil Purification
Oil and SF6 Recycling
SF6 Analysis and Topping Up Systems
SF6, Zerowaste and Smartfill EMT Products
All courses can be tailored to individual requirem

REGISTER TODAY! Please contact us: Email: enquiries@emt.uk.com or call

ents

00 44 (0)7535 900214 www.emt.uk.com



Typical EMT Seminar invitation



Indining in Dubui



Zerowaste® Demonstration



Demonstration in Taiwan



Neil Kane with Xabier Bermudez checking hose fitting



Energy Maintenance Technologies Ltd Unit A6 Barton Industrial Estate Barton le Clay Bedfordshire MK45 4RP United Kingdom Tel: + 44 (0) 7535 900214 | Tel: +44 (0) 7979 527292 Email: enquiries@emt.uk.com www.emt.uk.com

EMT Americas Email: enquiries@emtamericas.com www.emtamericas.com

For details of EMT local distributors around the world email: enquiries@emt.uk.com

